OKI

Electronics Components

Rev.1. [Mar. 2004]

OL4204N-50-P10-W90

Preliminary

1490+/-10nm 50mW Pulsed MQW Laser Diode DIL Module with SMF..

1. DESCRIPTION

OL4204N-50-P10-W90 is a 1490nm Laser Diode in DIL package with SMF.

2. FEATURES

- · Fiber output : Po=50mW
- · Pulsed MQW FP Laser
- · 14-pin DIL package module
- · Single mode fiber(SMF)
- · Built-in TEC

3. APPLICATION

- ·OTDRs
- ·OPtical Measuring Instruments

4.OPTICAL AND ELECTRICAL CHARACTERISTICS

(TLD= 25°C, 10µs pulse width and 1% duty)

Parameter	Symbol	Test Conditions	Min.	Typ.	Max.	Unit
Threshold Current	Ith			25	50	mA
Operation Current	Iop				550	mA
LD Forward Voltage	Vf	Po=50mW		-	2.5	V
Center Wavelength	λc		1480	1490	1500	nm
Spectral Width	σ	Po=50mW, RMS×1		5	10	nm
Cooler Capacity	ΔΤ	Po=50mW	40			° C
Cooler Current	Ic	AT-40° C Do-50mW			1	A
Cooler Voltage	Vc	$\Delta T=40^{\circ} \text{ C,Po}=50\text{mW}$		-	2	V
Thermistor Resistance	Rth			10		kΩ

5.ABSOLUTE MAXIMUM RATING

($Tc = 25^{\circ}C$, unless otherwise specified)

		,	
Parameter	Symbol	Rating	Unit
Fiber Output Power	Po	60*	mW
LD Reverse Voltage	V _R (LD)	2.0	V
LD Forward Current	If(LD)	600*	mA
Cooler Current	Ic	1.2	A
Operating Temperature	Topr	-20 to +65	°C
Storage Temperature	Tstg	-40 to +70	°C

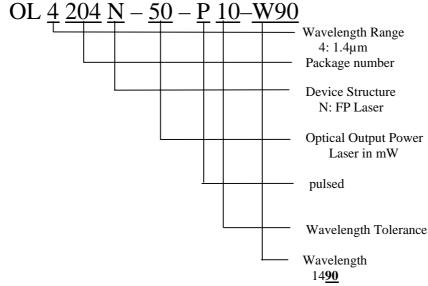
Pulse width $\leq 10 \mu s$, duty $\leq 1\%$

Exceeding these ratings may lead to immediate destruction or permanent deterioration of the device.

6. CONNECTOR AND FIBER SPECIFICATIONS

Parameter	Specifications	Unit
Туре	SMF	
Mode Field Diameter	10±1	μm
Cladding Diameter	125±2	μm
Jacket Diameter	900	μm
Length	1 (Min.)	m
Connector	FC/SPC	

7.ORDERING INFORMATION

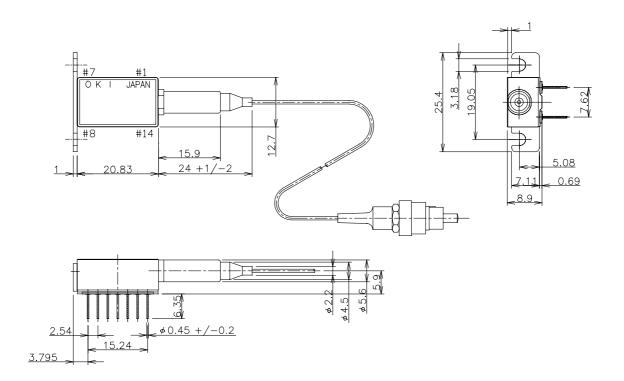


8.ATTACHED DATA (at 25°C)

- (1) If-Po graph (2) spectrum graph at Po=50mW
- (3) threshold current (Ith) (4) operating current (Iop)
- (5) center wavelength(λc) at Po=50mW (6) Spectral Width(σ)

9.OUTLINE DRAWING

All dimensions in millimeters Tolerances unless noted +/-0.5 Package Type 204

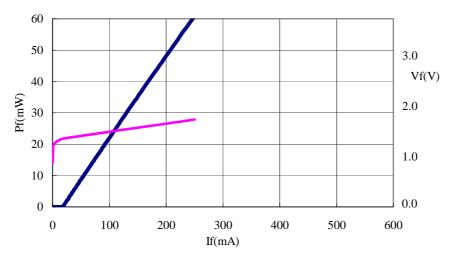


Package Pinout

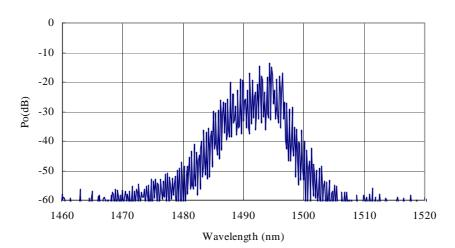
Pin No.	Function	Pin No.	Function
1	TEC+	8	NC
2	NC	9	LD Cathode
3	NC	10	GND
4	NC	11	Thermistor
5	LD Anode(GND)	12	Thermistor
6	NC	13	NC
7	NC	14	TEC-

10 .Typical characteristicsTest Sample:OL4204N-50-P10-W90

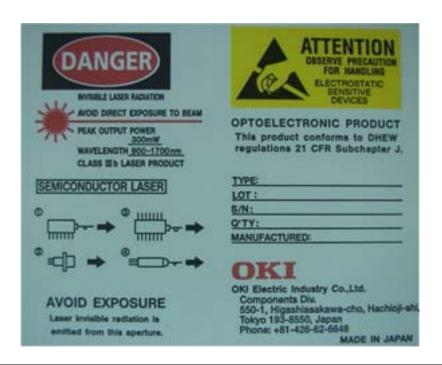
Electrical and Optical characteristics



Spectrum



For LD SAFETY INFORMATION ON THIS PRODUCT



Warning	A laser beam is emitted from this laser diode during operation.
	The invisible or visible laser beam, directly or indirectly, may cause injury to
Laser Beam	the eye
	or loss of eyesight.
	Do not look directly into the laser beam.
	Avoid exposure to the laser beam, any reflected or collimated beam.
Caution	The product contains gallium arsenide, GaAs.
	GaAs vapor and powder are hazardous to human health if inhaled, ingested or
GaAs	swallowed.
Product	Do not destory or burn the product.
	Do not crush or chemically dissolve the product.
	Do not put the product in the mouth.
	Observe related laws and company regulations when discarding this product.
	The product should be excluded from general industrial waste or household
	garbage.
Caution	A glass-fiber is attached on the product. Handle with care.
Optical Fiber	When the fiber is broken or damaged, handle carefully to avoid injury from
	the damaged part or fragments.

Notice

- 1. The information contained herein can change without notice owing to product and/or technical improvements. Before using the product, please make sure that the information being referred to is up-to-date.
- 2. The outline of action and examples for application circuits described herein have been chosen as an explanation for the standard action and performance of the product. When planning to use the product, please ensure that the external conditions are reflected in the actual circuit, assembly, and program designs.
- 3. When designing your product, please use our product below the specified maximum ratings and within the specified operating ranges including, but not limited to, operating voltage, power dissipation, and operating temperature.
- 4. Oki assumes no responsibility or liability whatsoever for any failure or unusual or unexpected operation resulting from misuse, neglect, improper installation, repair, alteration or accident, improper handling, or unusual physical or electrical stress including, but not limited to, exposure to parameters beyond the specified maximum ratings or operation outside the specified operating range.
- 5. Neither indemnity against nor license of a third party's industrial and intellectual property right, etc. is granted by us in connection with the use of the product and/or the information and drawings contained herein. No responsibility is assumed by us for any infringement of a third party's right which may result from the use thereof.
- 6. The products listed in this document are intended for use in general electronics equipment for commercial applications (e.g., office automation, communication equipment, measurement equipment, consumer electronics, etc.). These products are not authorized for use in any system or application that requires special or enhanced quality and reliability characteristics nor in any system or application where the failure of such system or application may result in the loss or damage of property, or death or injury to humans. Such applications include, but are not limited to, traffic and automotive equipment, safety devices, aerospace equipment, nuclear power control, medical equipment, and life-support systems.
- 7. Certain products in this document may need government approval before they can be exported to particular countries. The purchaser assumes the responsibility of determining the legality of export of these products and will take appropriate and necessary steps at their own expense for these.
- 8. No part of the contents contained herein may be reprinted or reproduced without our prior permission.

Sales Support

JAPAN/ASIA	Oki Electric Industry Co., Ltd.
	550-1, Higashiasakawa-cho, Hachioji-shi, Tokyo 193-8550
	Phone: +81-426-62-6646
	INTERNET: http://www.oki.com
AMERICA	Oki Optical Components
	785 North Mary Avenue, Sunnyvale, CA 94086
	Phone: +1-408-737-6379 Fax: +1-408-737-6579
	INTERNET: http://www.okioptical.com
EUROPE	Oki Electric Europe GmbH
	D-41460 Neuss, Germany
	Phone: +49-2131-15960 Fax: +49-2131-103539
	INTERNET: http://www.oki-europe.de

Copyright 2004 Oki Electric Industry Co., Ltd